PIN4 antibody



Product name

PIN4 antibody

Immunogen

Human PIN4 Recombinant protein (GST tag)

Specificity

human, mouse, rat; other species not tested.

Antibody description

PIN4 Rabbit Polyclonal antibody. Positive IHC detected in human liver. Positive WB detected in mouse liver tissue, HeLa cells, mouse brain tissue, mouse kidney tissue. Observed molecular weight by Western-blot: 14kd

Preparation

This antibody was obtained by immunization of PIN4 recombinant protein (Accession Number: BC005234). Purification method: Antigen affinity purified.

Formulation

PBS with 0.1% sodium azide and 50% glycerol pH 7.3.

Storage

Store at -20°C. DO NOT ALIQUOT

Clonality

Polyclonal

Ig Type

Rabbit IgG

Applications

ELISA, WB, IHC


Dilutions

Recommended Dilution:

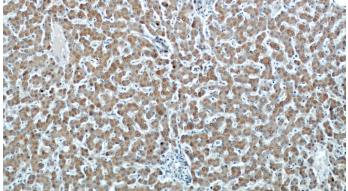
WB: 1:200-1:2000

IHC: 1:20-1:200

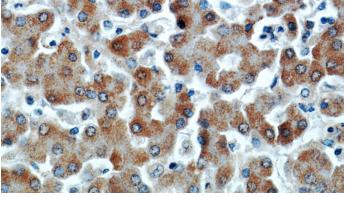
Validations



mouse liver tissue were subjected to SDS PAGE followed by western blot with Catalog No:113908(PIN4 antibody) at dilution of 1:500



Immunohistochemical of paraffin-embedded human liver using Catalog No:113908(PIN4 antibody) at dilution of 1:50 (under 10x lens)



Immunohistochemical of paraffin-embedded



Catalog Number: 113908



human liver using Catalog No:113908(PIN4

antibody) at dilution of 1:50 (under 40x lens)