## **GALT** antibody

Catalog Number: 110853



**Product name** 

**GALT** antibody

**Specificity** 

Human; other species not tested.

**Antibody description** 

GALT Rabbit Polyclonal antibody. Positive IHC detected in human liver tissue. Positive WB detected in human liver tissue. Observed molecular weight by Western-blot: 45-48kd

**Preparation** 

This antibody was obtained by immunization of GALT recombinant protein (Accession Number: NM\_000155). Purification method: Antigen affinity purified.

**Formulation** 

PBS with 0.02% sodium azide and 50% glycerol pH 7.3.

Storage

Store at -20°C. DO NOT ALIQUOT

**Clonality** 

Polyclonal

Ig Type

Rabbit IgG

**Applications** 


ELISA, WB, IHC

**Dilutions** 

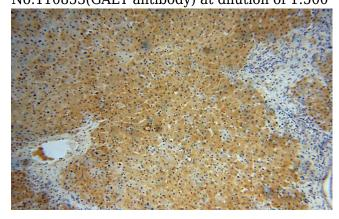
Recommended Dilution:

WB: 1:200-1:2000

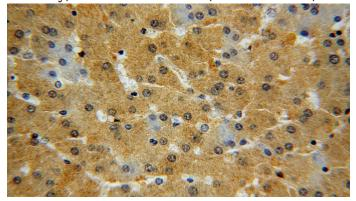
IHC: 1:20-1:200 **Validations** 



human liver tissue were subjected to SDS PAGE followed by western blot with Catalog No:110853(GALT antibody) at dilution of 1:500



Immunohistochemical of paraffin-embedded human liver using Catalog No:110853(GALT antibody) at dilution of 1:100 (under 10x lens)



Immunohistochemical of paraffin-embedded human liver using Catalog No:110853(GALT antibody) at dilution of 1:100 (under 40x lens)