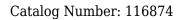
XRCC3 antibody





Product name

XRCC3 antibody

Specificity

Human, Mouse, Rat; other species not tested.

Antibody description

XRCC3 Rabbit Polyclonal antibody. Positive IF detected in MCF-7 cells. Positive WB detected in MCF-7 cells. Observed molecular weight by Western-blot: 38 kDa

Preparation

This antibody was obtained by immunization of XRCC3 recombinant protein (Accession Number: XM_047431767). Purification method: Antigen affinity purified.

Formulation

PBS with 0.1% sodium azide and 50% glycerol pH 7.3.

Storage

Store at -20°C. DO NOT ALIQUOT

Clonality

Polyclonal

Ig Type

Rabbit IgG

Applications


ELISA, WB, IF

Dilutions

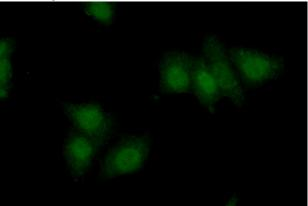
Recommended Dilution:

WB: 1:200-1:2000

IF: 1:50-1:500 Validations



MCF-7 cells were subjected to SDS PAGE followed by western blot with Catalog No:116874(XRCC3 Antibody) at dilution of 1:600



Immunofluorescent analysis of (10% Formaldehyde) fixed MCF-7 cells using Catalog No:116874(XRCC3 Antibody) at dilution of 1:50 and Alexa Fluor 488-congugated AffiniPure Goat Anti-Rabbit IgG(H+L)