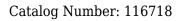
VASH2 antibody





Product name

VASH2 antibody

Specificity

Human, Mouse, Rat; other species not tested.

Antibody description

VASH2 Rabbit Polyclonal antibody. Positive WB detected in A549 cells. Positive IF detected in A549 cells. Observed molecular weight by Western-blot: 40 kDa

Preparation

This antibody was obtained by immunization of VASH2 recombinant protein (Accession Number: BC028194). Purification method: Antigen affinity purified.

Formulation

PBS with 0.02% sodium azide and 50% glycerol pH 7.3.

Storage

Store at -20°C. DO NOT ALIQUOT

Clonality

Polyclonal

Ig Type

Rabbit IgG

Applications


ELISA, WB, IF

Dilutions

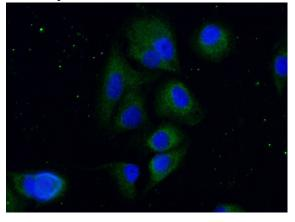
Recommended Dilution:

WB: 1:500-1:5000

IF: 1:10-1:100 Validations



A549 cells were subjected to SDS PAGE followed by western blot with Catalog No:116718(VASH2 antibody) at dilution of 1:600



Immunofluorescent analysis of (-20oc Ethanol) fixed A549 cells using Catalog No:116718(VASH2 Antibody) at dilution of 1:50 and Alexa Fluor 488congugated AffiniPure Goat Anti-Rabbit IgG(H+L)