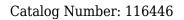
# **TSPAN15** antibody





# **Product name**

TSPAN15 antibody

# Specificity

Human; other species not tested.

## **Antibody description**

TSPAN15 Rabbit Polyclonal antibody. Positive WB detected in human ovary cancer. Positive IHC detected in human ovary tumor tissue. Observed molecular weight by Western-blot: 33kd

## Preparation

This antibody was obtained by immunization of TSPAN15 recombinant protein (Accession Number: NM\_012339). Purification method: Antigen affinity purified.

## Formulation

PBS with 0.1% sodium azide and 50% glycerol pH 7.3.

#### Storage

Store at -20°C. DO NOT ALIQUOT

## Clonality

Polyclonal

## Ig Type

Rabbit IgG

## Applications


ELISA, WB, IHC

## Dilutions

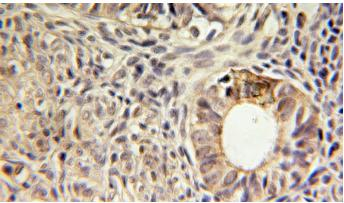
**Recommended Dilution:** 

WB: 1:200-1:2000

IHC: 1:20-1:200 Validations



human ovary cancer were subjected to SDS PAGE followed by western blot with Catalog No:116446(TSPAN15 antibody) at dilution of 1:500



Immunohistochemical of paraffin-embedded human ovary tumor using Catalog No:116446(TSPAN15 antibody) at dilution of 1:100 (under 10x lens)