# **TRIB2** antibody

# NovoPro

# **Product name**

TRIB2 antibody

# Specificity

human, mouse, rat; other species not tested.

# Antibody description

TRIB2 Rabbit Polyclonal antibody. Positive IHC detected in human placenta. Positive WB detected in HeLa cells, Jurkat cells, K-562 cells, mouse thymus tissue. Observed molecular weight by Western-blot: 46kd

### Preparation

This antibody was obtained by immunization of TRIB2 recombinant protein (Accession Number: NM\_021643). Purification method: Antigen affinity purified.

# Formulation

PBS with 0.02% sodium azide and 50% glycerol pH 7.3.

#### Storage

Store at -20°C. DO NOT ALIQUOT

#### Clonality

Polyclonal

# Ig Type

Rabbit IgG

# Applications

ELISA, WB, IHC


# Dilutions

Recommended Dilution:

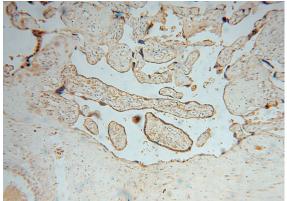
WB: 1:500-1:5000

# IHC: 1:20-1:200

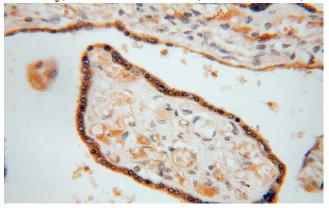
# Validations



HeLa cells were subjected to SDS PAGE followed by western blot with Catalog No:116295(TRIB2 antibody) at dilution of 1:500



Immunohistochemical of paraffin-embedded human placenta using Catalog No:116295(TRIB2 antibody) at dilution of 1:50 (under 10x lens)



Immunohistochemical of paraffin-embedded human placenta using Catalog No:116295(TRIB2 antibody) at dilution of 1:50 (under 40x lens)