# **TGDS** antibody

Catalog Number: 116017



#### **Product name**

TGDS antibody

# **Specificity**

human, mouse, rat; other species not tested.

# **Antibody description**

TGDS Rabbit Polyclonal antibody. Positive IHC detected in human bladder. Positive WB detected in human kidney tissue, mouse kidney tissue. Observed molecular weight by Western-blot: 45-48kd

# **Preparation**

This antibody was obtained by immunization of TGDS recombinant protein (Accession Number: NM\_014305). Purification method: Antigen affinity purified.

#### **Formulation**

PBS with 0.02% sodium azide and 50% glycerol pH 7.3.

### **Storage**

Store at -20°C. DO NOT ALIQUOT

## **Clonality**

Polyclonal

## **Ig Type**

Rabbit IgG

#### **Applications**

ELISA, WB, IHC


#### **Dilutions**

Recommended Dilution:

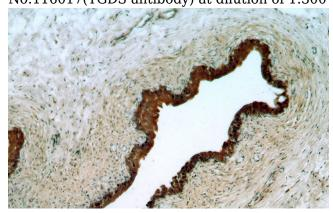
WB: 1:200-1:2000

IHC: 1:20-1:200

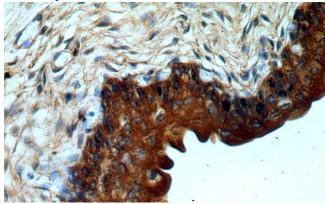
#### **Validations**



human kidney tissue were subjected to SDS PAGE followed by western blot with Catalog No:116017(TGDS antibody) at dilution of 1:300



Immunohistochemical of paraffin-embedded human bladder using Catalog No:116017(TGDS antibody) at dilution of 1:50 (under 10x lens)



Immunohistochemical of paraffin-embedded human bladder using Catalog No:116017(TGDS antibody) at dilution of 1:50 (under 40x lens)