## TCL1A antibody



#### **Product name**

TCL1A antibody

## Specificity

Human; other species not tested.

## Antibody description

TCL1A Rabbit Polyclonal antibody. Positive WB detected in Raji cells. Positive IHC detected in human tonsillitis tissue, human lung cancer tissue. Observed molecular weight by Western-blot: 14-16kd

## Preparation

This antibody was obtained by immunization of TCL1A recombinant protein (Accession Number: XM\_017021676). Purification method: Antigen affinity purified.

## Formulation

PBS with 0.1% sodium azide and 50% glycerol pH 7.3.

## Storage

Store at -20°C. DO NOT ALIQUOT

#### Clonality

Polyclonal

## Ig Type

Rabbit IgG

#### Applications

ELISA, WB, IHC


#### Dilutions

**Recommended Dilution:** 

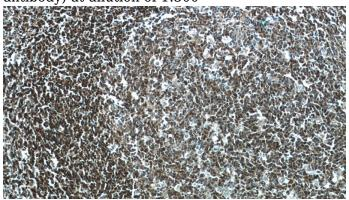
WB: 1:200-1:1000

## IHC: 1:20-1:200

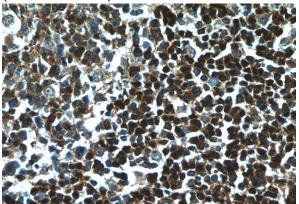
## Validations



Raji cells were subjected to SDS PAGE followed by western blot with Catalog No:115911(TCL1A antibody) at dilution of 1:300



Immunohistochemistry of paraffin-embedded human tonsillitis tissue slide using Catalog No:115911(TCL1A Antibody) at dilution of 1:50 (under 10x lens)



Immunohistochemistry of paraffin-embedded human tonsillitis tissue slide using Catalog No:115911(TCL1A Antibody) at dilution of 1:50

# TCL1A antibody

Catalog Number: 115911



(under 40x lens)