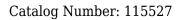
# SPACA1 antibody





#### **Product name**

SPACA1 antibody

## Specificity

Human, Mouse, Rat; other species not tested.

#### Antibody description

SPACA1 Rabbit Polyclonal antibody. Positive IHC detected in human testis tissue.

## Preparation

This antibody was obtained by immunization of SPACA1 recombinant protein (Accession Number: NM\_030960). Purification method: Antigen affinity purified.

## Formulation

PBS with 0.1% sodium azide and 50% glycerol pH 7.3.

#### Storage

Store at -20°C. DO NOT ALIQUOT

# Clonality

Polyclonal

#### Ig Type

Rabbit IgG

#### Applications

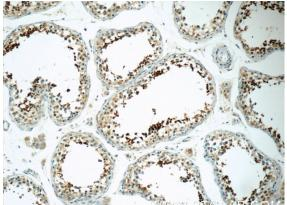
ELISA, IHC

# Dilutions

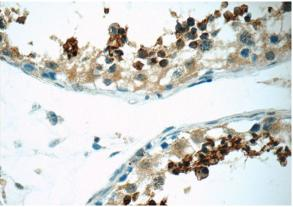
**Recommended Dilution:** 

IHC: 1:20-1:200

#### Validations



Immunohistochemistry of paraffin-embedded human testis tissue slide using Catalog No:115527(SPACA1 Antibody) at dilution of 1:50 (under 10x lens)



Immunohistochemistry of paraffin-embedded human testis tissue slide using Catalog No:115527(SPACA1 Antibody) at dilution of 1:50 (under 40x lens)