RPL18A antibody

Catalog Number: 114874



Product name

RPL18A antibody

Specificity

Human, Mouse, Rat; other species not tested.

Antibody description

RPL18A Rabbit Polyclonal antibody. Positive WB detected in HepG2 cells, HeLa cells, human brain tissue, mouse lung tissue, PC-3 cells. Positive IHC detected in human prostate cancer tissue. Positive IF detected in HepG2 cells. Observed molecular weight by Western-blot: 23kd

Preparation

This antibody was obtained by immunization of RPL18A recombinant protein (Accession Number: NM_000980). Purification method: Antigen affinity purified.

Formulation

PBS with 0.02% sodium azide and 50% glycerol pH 7.3.

Storage

Store at -20°C. DO NOT ALIQUOT

Clonality

Polyclonal

Ig Type

Rabbit IgG

Applications

ELISA, WB, IHC, IF

Dilutions


Recommended Dilution:

WB: 1:200-1:1000

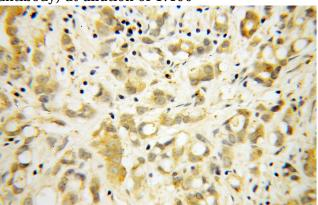
IHC: 1:20-1:200

IF: 1:10-1:100

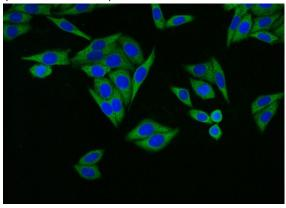
Validations



HepG2 cells were subjected to SDS PAGE followed by western blot with Catalog No:114874(RPL18A antibody) at dilution of 1:400



Immunohistochemical of paraffin-embedded human prostate cancer using Catalog No:114874(RPL18A antibody) at dilution of 1:100 (under 40x lens)



Immunofluorescent analysis of HepG2 cells using

RPL18A antibody

Catalog Number: 114874



Catalog No:114874(RPL18A Antibody) at dilution

of 1:25 and Alexa Fluor 488-congugated Affini Pure Goat Anti-Rabbit $\rm IgG(H+L)$