## **RABGGTA antibody**

Catalog Number: 114499



Product name

RABGGTA antibody

**Specificity** 

Human, Mouse, Rat; other species not tested.

**Antibody description** 

RABGGTA Rabbit Polyclonal antibody. Positive WB detected in human brain tissue, Jurkat cells. Positive IHC detected in human lung tissue, human brain tissue. Observed molecular weight by Western-blot: 60 kDa

Preparation

This antibody was obtained by immunization of RABGGTA recombinant protein (Accession Number: NM\_004581). Purification method: Antigen affinity purified.

**Formulation** 

PBS with 0.02% sodium azide and 50% glycerol pH 7.3.

**Storage** 

Store at -20°C. DO NOT ALIQUOT

Clonality

Polyclonal

Ig Type

Rabbit IgG

**Applications** 

ELISA, WB, IHC


**Dilutions** 

Recommended Dilution:

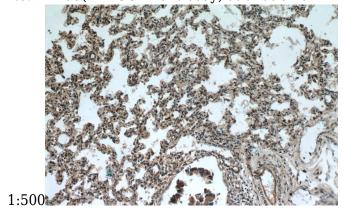
WB: 1:500-1:5000

IHC: 1:20-1:200

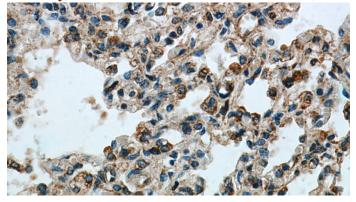
**Validations** 



human brain tissue were subjected to SDS PAGE followed by western blot with Catalog No:114499(RABGGTA antibody) at dilution of



Immunohistochemical of paraffin-embedded human lung using Catalog No:114499(RABGGTA antibody) at dilution of 1:100 (under 10x lens)



Immunohistochemical of paraffin-embedded human lung using Catalog No:114499(RABGGTA antibody) at dilution of 1:100 (under 40x lens)