## **PPOX** antibody

#### Product name

PPOX antibody

#### Immunogen

Human PPOX Recombinant protein (His tag)

#### Specificity

human, mouse, rat; other species not tested.

#### Antibody description

PPOX Rabbit Polyclonal antibody. Positive IHC detected in human kidney. Positive WB detected in human placenta tissue. Observed molecular weight by Western-blot: 51kd

#### Preparation

This antibody was obtained by immunization of PPOX recombinant protein (Accession Number: NM\_000309). Purification method: Antigen affinity purified.

#### Formulation

PBS with 0.02% sodium azide and 50% glycerol pH 7.3.

#### Storage

Store at -20°C. DO NOT ALIQUOT

#### Clonality

Polyclonal

#### Ig Type

Rabbit IgG

#### Applications

ELISA, WB, IHC


#### Dilutions

**Recommended Dilution:** 

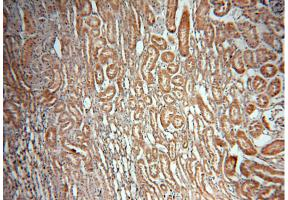
WB: 1:200-1:2000

IHC: 1:20-1:200

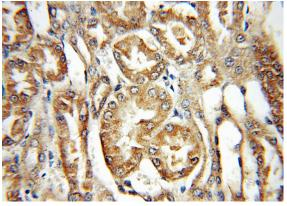
### Validations



human placenta tissue were subjected to SDS PAGE followed by western blot with Catalog No:114141(PPOX antibody) at dilution of 1:500



Immunohistochemical of paraffin-embedded human kidney using Catalog No:114141(PPOX antibody) at dilution of 1:50 (under 10x lens)



Immunohistochemical of paraffin-embedded human kidney using Catalog No:114141(PPOX



# **PPOX antibody**

Catalog Number: 114141



antibody) at dilution of 1:50 (under 40x lens)