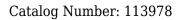
# **PNMAL1** antibody





## **Product name**

PNMAL1 antibody

## Specificity

human; other species not tested.

## **Antibody description**

PNMAL1 Rabbit Polyclonal antibody. Positive WB detected in HEK-293 cells, A2780 cells. Positive IF detected in HepG2. Observed molecular weight by Western-blot: 48kd

## Preparation

This antibody was obtained by immunization of PNMAL1 recombinant protein (Accession Number: BC026026). Purification method: Antigen affinity purified.

## Formulation

PBS with 0.02% sodium azide and 50% glycerol pH 7.3.

#### Storage

Store at -20°C. DO NOT ALIQUOT

## Clonality

Polyclonal

## Ig Type

Rabbit IgG

## Applications


ELISA, WB, IF

## Dilutions

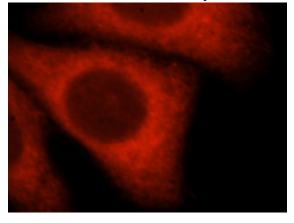
**Recommended Dilution:** 

WB: 1:500-1:5000

## IF: 1:10-1:100 Validations



HEK-293 cells were subjected to SDS PAGE followed by western blot with Catalog No:113978(PNMAL1 antibody) at dilution of 1:500



Immunofluorescent analysis of HepG2 cells, using PNMAL1 antibody Catalog No:113978 at 1:25 dilution and Rhodamine-labeled goat anti-rabbit IgG (red).