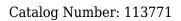
# **PFKL antibody**





#### **Product name**

PFKL antibody

## Specificity

Human, Mouse, Rat; other species not tested.

## Antibody description

PFKL Rabbit Polyclonal antibody. Positive IHC detected in human liver cancer tissue. Positive WB detected in HeLa cells. Observed molecular weight by Western-blot: 85 kDa

## Preparation

This antibody was obtained by immunization of PFKL recombinant protein (Accession Number: NM\_002626). Purification method: Antigen affinity purified.

## Formulation

PBS with 0.02% sodium azide and 50% glycerol pH 7.3.

#### Storage

Store at -20°C. DO NOT ALIQUOT

#### Clonality

Polyclonal

## Ig Type

Rabbit IgG

## Applications

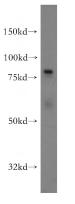
ELISA, IHC, WB

#### Dilutions

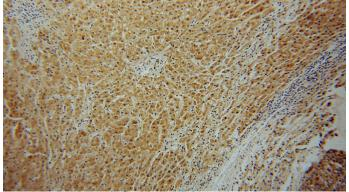
Recommended Dilution:

WB: 1:200-1:2000

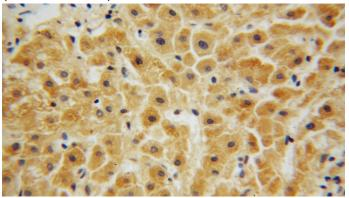
# IHC: 1:20-1:200 Validations



HeLa cells were subjected to SDS PAGE followed by western blot with Catalog No:113771(PFKL antibody) at dilution of 1:500



Immunohistochemical of paraffin-embedded human liver cancer using Catalog No:113771(PFKL antibody) at dilution of 1:50 (under 10x lens)



Immunohistochemical of paraffin-embedded human liver cancer using Catalog No:113771(PFKL antibody) at dilution of 1:50 (under 40x lens)