# NRD1 antibody

Catalog Number: 113275



#### **Product name**

NRD1 antibody

# **Specificity**

Human, Mouse, Rat; other species not tested.

# **Antibody description**

NRD1 Rabbit Polyclonal antibody. Positive WB detected in K-562 cells. Positive IHC detected in human testis tissue. Observed molecular weight by Western-blot: 135-140kd

## **Preparation**

This antibody was obtained by immunization of NRD1 recombinant protein (Accession Number: NM\_001101662). Purification method: Antigen affinity purified.

## **Formulation**

PBS with 0.02% sodium azide and 50% glycerol pH 7.3.

## **Storage**

Store at -20°C. DO NOT ALIQUOT

## Clonality

Polyclonal

# Ig Type

Rabbit IgG

# **Applications**


ELISA, WB, IHC

## **Dilutions**

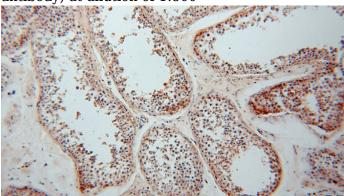
Recommended Dilution:

WB: 1:200-1:2000

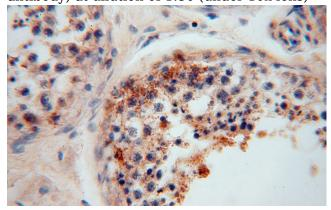
IHC: 1:20-1:200 **Validations** 



K-562 cells were subjected to SDS PAGE followed by western blot with Catalog No:113275(NRD1 antibody) at dilution of 1:800



Immunohistochemical of paraffin-embedded human testis using Catalog No:113275(NRD1 antibody) at dilution of 1:50 (under 10x lens)



Immunohistochemical of paraffin-embedded human testis using Catalog No:113275(NRD1 antibody) at dilution of 1:50 (under 40x lens)