## **NNMT** antibody

Catalog Number: 113258



**Product name** 

NNMT antibody

**Specificity** 

Human, Mouse, Rat; other species not tested.

Antibody description

NNMT Rabbit Polyclonal antibody. Positive IF detected in HepG2 cells. Positive IP detected in HepG2 cells. Positive WB detected in mouse liver tissue, HepG2 cells, L02 cells. Observed molecular weight by Western-blot: 30 kDa

Preparation

This antibody was obtained by immunization of NNMT recombinant protein (Accession Number: NM\_001372046). Purification method: Antigen affinity purified.

**Formulation** 

PBS with 0.02% sodium azide and 50% glycerol pH 7.3.

Storage

Store at -20°C. DO NOT ALIQUOT

**Clonality** 

Polyclonal

Ig Type

Rabbit IgG

**Applications** 

ELISA, IP, WB, IF

**Dilutions** 


Recommended Dilution:

WB: 1:200-1:2000

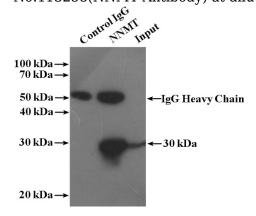
IP: 1:200-1:1000

IF: 1:20-1:200

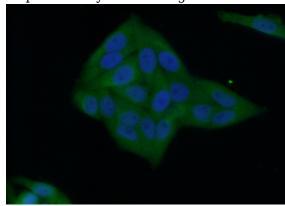
**Validations** 



mouse liver tissue were subjected to SDS PAGE followed by western blot with Catalog No:113258(NNMT Antibody) at dilution of 1:600



IP Result of anti-NNMT (IP:Catalog No:113258, 4ug; Detection:Catalog No:113258 1:300) with HepG2 cells lysate 2400ug.



Immunofluorescent analysis of (10% Formaldehyde) fixed HepG2 cells using Catalog

## NNMT antibody

Catalog Number: 113258



No:113258(NNMT Antibody) at dilution of 1:50

and Alexa Fluor 488-congugated AffiniPure Goat Anti-Rabbit IgG(H+L)