# **NDUFB1** antibody

Catalog Number: 113069



#### **Product name**

NDUFB1 antibody

# **Specificity**

human; other species not tested.

# **Antibody description**

NDUFB1 Rabbit Polyclonal antibody. Positive WB detected in A375 cells, human colon tissue. Positive IHC detected in human kidney. Observed molecular weight by Western-blot: 7kd

# **Preparation**

This antibody was obtained by immunization of NDUFB1 recombinant protein (Accession Number: BC009691). Purification method: Antigen affinity purified.

#### **Formulation**

PBS with 0.02% sodium azide and 50% glycerol pH 7.3.

#### Storage

Store at -20°C. DO NOT ALIQUOT

## **Clonality**

Polyclonal

# Ig Type

Rabbit IgG

## **Applications**


ELISA, WB, IHC

#### **Dilutions**

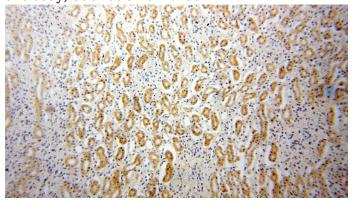
Recommended Dilution:

WB: 1:500-1:5000

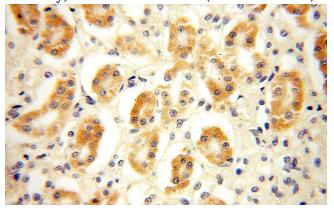
IHC: 1:20-1:200 **Validations** 



A375 cells were subjected to SDS PAGE followed by western blot with Catalog No:113069(NDUFB1 antibody) at dilution of 1:400



Immunohistochemical of paraffin-embedded human kidney using Catalog No:113069(NDUFB1 antibody) at dilution of 1:100 (under 10x lens)



Immunohistochemical of paraffin-embedded human kidney using Catalog No:113069(NDUFB1 antibody) at dilution of 1:100 (under 40x lens)