LARP4 antibody



Product name

LARP4 antibody

Specificity

Human, Mouse, Rat; other species not tested.

Antibody description

LARP4 Rabbit Polyclonal antibody. Positive WB detected in Y79 cells. Positive IP detected in Y79 cells. Positive IHC detected in human brain tissue, human kidney tissue, human lung tissue, human ovary tissue, human spleen tissue, human testis tissue. Observed molecular weight by Westernblot: 81 kDa

Preparation

This antibody was obtained by immunization of LARP4 recombinant protein (Accession Number: BC022377). Purification method: Antigen affinity purified.

Formulation

PBS with 0.02% sodium azide and 50% glycerol pH 7.3.

Storage

Store at -20°C. DO NOT ALIQUOT

Clonality

Polyclonal

Ig Type

Rabbit IgG

Applications

ELISA, WB, IHC, IP

Dilutions

Recommended Dilution:

WB: 1:200-1:2000

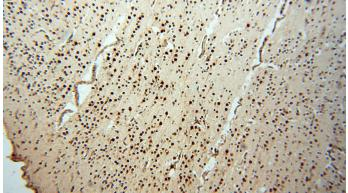
IP: 1:200-1:1000

IHC: 1:20-1:200

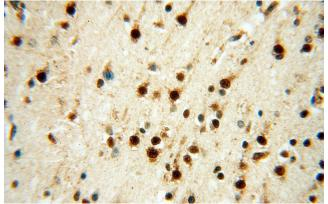
Validations



Y79 cells were subjected to SDS PAGE followed by western blot with Catalog No:112147(LARP4 antibody) at dilution of 1:300



Immunohistochemical of paraffin-embedded human brain using Catalog No:112147(LARP4 antibody) at dilution of 1:50 (under 10x lens)

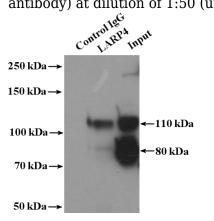


LARP4 antibody

Catalog Number: 112147



Immunohistochemical of paraffin-embedded human brain using Catalog No:112147(LARP4 antibody) at dilution of 1:50 (under 40x lens)



IP Result of anti-LARP4 (IP:Catalog No:112147, 4ug; Detection:Catalog No:112147 1:300) with Y79 cells lysate 2000ug.