## **IKZF1 antibody**

Catalog Number: 111647



**Product name** 

IKZF1 antibody

**Specificity** 

Human, Mouse, Rat; other species not tested.

Antibody description

IKZF1 Rabbit Polyclonal antibody. Positive WB detected in HeLa cells. Positive IP detected in HeLa cells. Positive IHC detected in human lymphoma tissue. Observed molecular weight by Western-blot: 53 kDa

Preparation

This antibody was obtained by immunization of IKZF1 recombinant protein (Accession Number: NM\_001220765). Purification method: Antigen affinity purified.

**Formulation** 

PBS with 0.1% sodium azide and 50% glycerol pH 7.3.

**Storage** 

Store at -20°C. DO NOT ALIQUOT

**Clonality** 

Polyclonal

Ig Type

Rabbit IgG

**Applications** 

ELISA, WB, IHC, IP

**Dilutions** 


Recommended Dilution:

WB: 1:500-1:5000

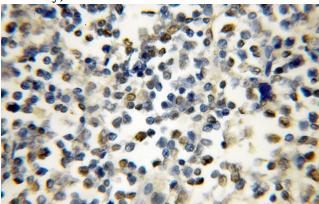
IP: 1:200-1:2000

IHC: 1:20-1:200


**Validations** 



HeLa cells were subjected to SDS PAGE followed by western blot with Catalog No:111647(IKZF1 antibody) at dilution of 1:500



Immunohistochemical of paraffin-embedded human lymphoma using Catalog No:111647(IKZF1 antibody) at dilution of 1:50 (under 10x lens)



IP Result of anti-IKZF1 (IP:Catalog No:111647, 4ug; Detection:Catalog No:111647 1:500) with

## IKZF1 antibody

Catalog Number: 111647



HeLa cells lysate 1200ug.