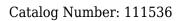
# HOXC10 antibody





## **Product name**

HOXC10 antibody

## Specificity

Human, Mouse; other species not tested.

#### **Antibody description**

HOXC10 Rabbit Polyclonal antibody. Positive WB detected in HeLa cells. Positive IF detected in HeLa cells. Observed molecular weight by Western-blot: 50 kDa

#### Preparation

This antibody was obtained by immunization of HOXC10 recombinant protein (Accession Number: NM\_017409). Purification method: Antigen affinity purified.

#### Formulation

PBS with 0.02% sodium azide and 50% glycerol pH 7.3.

#### Storage

Store at -20°C. DO NOT ALIQUOT

#### Clonality

Polyclonal

# Ig Type

Rabbit IgG

#### Applications


ELISA, WB, IF

## Dilutions

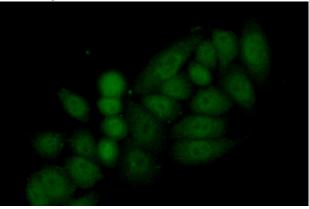
**Recommended Dilution:** 

WB: 1:500-1:5000

# IF: 1:50-1:500 Validations



HeLa cells were subjected to SDS PAGE followed by western blot with Catalog No:111536(HOXC10 antibody) at dilution of 1:500



Immunofluorescent analysis of (10% Formaldehyde) fixed HeLa cells using Catalog No:111536(HOXC10 Antibody) at dilution of 1:50 and Alexa Fluor 488-congugated AffiniPure Goat Anti-Rabbit IgG(H+L)