# **HRH1** antibody

Catalog Number: 111463



#### **Product name**

HRH1 antibody

### **Specificity**

Human, Mouse, Rat; other species not tested.

# **Antibody description**

HRH1 Rabbit Polyclonal antibody. Positive WB detected in human colon tissue, Jurkat cells. Positive IHC detected in human endometrial cancer tissue, human colon cancer tissue, human trachea tissue. Observed molecular weight by Western-blot: 56 kDa

# Preparation

This antibody was obtained by immunization of HRH1 recombinant protein (Accession Number: NM\_001098212). Purification method: Antigen affinity purified.

#### **Formulation**

PBS with 0.02% sodium azide and 50% glycerol pH 7.3.

#### Storage

Store at -20°C. DO NOT ALIQUOT

#### **Clonality**

Polyclonal

#### Ig Type

Rabbit IgG

#### **Applications**

ELISA, IHC, WB


#### **Dilutions**

Recommended Dilution:

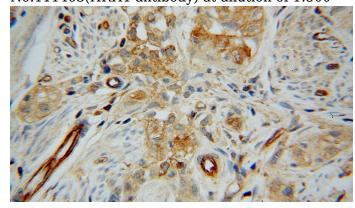
WB: 1:200-1:2000

IHC: 1:20-1:200

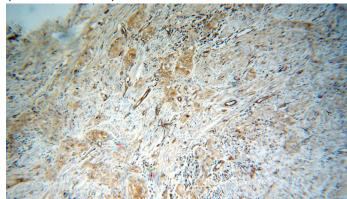
#### **Validations**



human colon tissue were subjected to SDS PAGE followed by western blot with Catalog No:111463(HRH1 antibody) at dilution of 1:500



Immunohistochemical of paraffin-embedded human endometrial cancer using Catalog No:111463(HRH1 antibody) at dilution of 1:100 (under 40x lens)



Immunohistochemical of paraffin-embedded human endometrial cancer using Catalog No:111463(HRH1 antibody) at dilution of 1:100

# HRH1 antibody

Catalog Number: 111463



(under 10x lens)