# **HBZ** antibody

Catalog Number: 111276



**Product name** 

**HBZ** antibody

**Specificity** 

human, mouse, rat; other species not tested.

**Antibody description** 

HBZ Rabbit Polyclonal antibody. Positive WB detected in K-562 cells. Positive IHC detected in human liver. Observed molecular weight by Western-blot: 16kd

## **Preparation**

This antibody was obtained by immunization of HBZ recombinant protein (Accession Number: NM\_005332). Purification method: Antigen affinity purified.

#### **Formulation**

PBS with 0.02% sodium azide and 50% glycerol pH 7.3.

#### Storage

Store at -20°C. DO NOT ALIQUOT

## **Clonality**

Polyclonal

## Ig Type

Rabbit IgG

## **Applications**


ELISA, WB, IHC

#### **Dilutions**

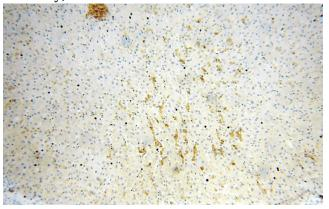
Recommended Dilution:

WB: 1:500-1:5000

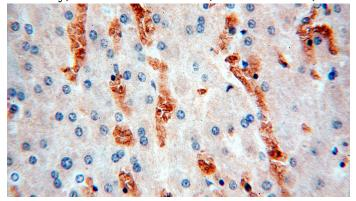
IHC: 1:20-1:200 **Validations** 



K-562 cells were subjected to SDS PAGE followed by western blot with Catalog No:111276(HBZ antibody) at dilution of 1:300



Immunohistochemical of paraffin-embedded human liver using Catalog No:111276(HBZ antibody) at dilution of 1:100 (under 10x lens)



Immunohistochemical of paraffin-embedded human liver using Catalog No:111276(HBZ antibody) at dilution of 1:100 (under 40x lens)