# **Gastrin antibody**

Catalog Number: 110875



# **Product name**

Gastrin antibody

# Specificity

Human; other species not tested.

## **Antibody description**

Gastrin Rabbit Polyclonal antibody. Positive WB detected in Transfected HEK-293 cells. Positive IHC detected in human stomach tissue.

## Preparation

This antibody was obtained by immunization of Gastrin recombinant protein (Accession Number: NM\_000805). Purification method: Antigen affinity purified.

## Formulation

PBS with 0.1% sodium azide and 50% glycerol pH 7.3.

#### Storage

Store at -20°C. DO NOT ALIQUOT

#### Clonality

Polyclonal

Ig Type

Rabbit IgG

#### Applications

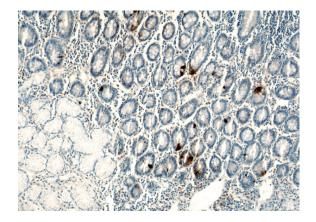
ELISA, IHC, WB

#### Dilutions

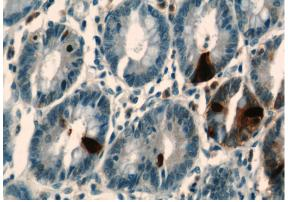
Recommended Dilution:

WB: 1:200-1:2000

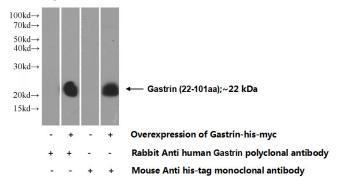
IHC: 1:20-1:200 Validations



Immunohistochemical of paraffin-embedded human stomach using Catalog No:110875(GAST antibody) at dilution of 1:50 (under 10x lens)



Immunohistochemical of paraffin-embedded human stomach using Catalog No:110875(GAST antibody) at dilution of 1:50 (under 40x lens)



Transfected HEK-293 cells were subjected to SDS PAGE followed by western blot with Catalog No:110875(GAST Antibody) at dilution of 1:500