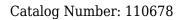
FKBP6 antibody





Product name

FKBP6 antibody

Specificity

Human, Mouse, Rat; other species not tested.

Antibody description

FKBP6 Rabbit Polyclonal antibody. Positive WB detected in human testis tissue. Positive IHC detected in human testis. Observed molecular weight by Western-blot: 36kd

Preparation

This antibody was obtained by immunization of FKBP6 recombinant protein (Accession Number: NM_003602). Purification method: Antigen affinity purified.

Formulation

PBS with 0.02% sodium azide and 50% glycerol pH 7.3.

Storage

Store at -20°C. DO NOT ALIQUOT

Clonality

Polyclonal

Ig Type

Rabbit IgG

Applications


ELISA, WB, IHC

Dilutions

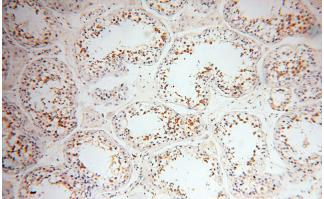
Recommended Dilution:

WB: 1:500-1:5000

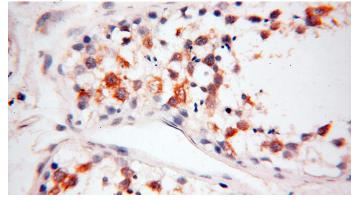
IHC: 1:20-1:200 Validations



human testis tissue were subjected to SDS PAGE followed by western blot with Catalog No:110678(FKBP6 antibody) at dilution of 1:300



Immunohistochemical of paraffin-embedded human testis using Catalog No:110678(FKBP6 antibody) at dilution of 1:100 (under 10x lens)



Immunohistochemical of paraffin-embedded human testis using Catalog No:110678(FKBP6 antibody) at dilution of 1:100 (under 40x lens)