## **DNAJC6/AUXILIN antibody**

Catalog Number: 109951



**Product name** 

DNAJC6/AUXILIN antibody

**Specificity** 

Human, Mouse, Rat; other species not tested.

**Antibody description** 

DNAJC6/AUXILIN Rabbit Polyclonal antibody. Positive WB detected in HeLa cells, human brain tissue, mouse brain tissue, rat brain tissue. Positive IHC detected in human brain tissue. Positive IF detected in HeLa cells. Observed molecular weight by Western-blot: 100-120kDa, 86kDa

Preparation

This antibody was obtained by immunization of DNAJC6/AUXILIN recombinant protein (Accession Number: NM\_001256864). Purification method: Antigen affinity purified.

**Formulation** 

PBS with 0.02% sodium azide and 50% glycerol pH 7.3.

**Storage** 

Store at -20°C. DO NOT ALIQUOT

Clonality

Polyclonal

**Ig Type** 

Rabbit IgG

**Applications** 

ELISA, WB, IHC, IF

**Dilutions** 


Recommended Dilution:

WB: 1:200-1:2000

IHC: 1:20-1:200

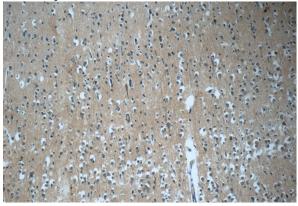
IF: 1:20-1:200

**Validations** 

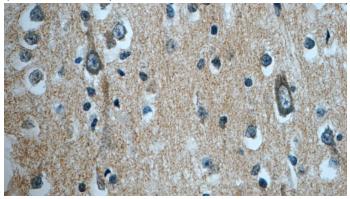


HeLa cells were subjected to SDS PAGE followed by western blot with Catalog No:109951(DNAJC6

antibody) at dilution of 1:800



Immunohistochemistry of paraffin-embedded human brain tissue slide using Catalog No:109951(DNAJC6 Antibody) at dilution of 1:50 (under 10x lens)

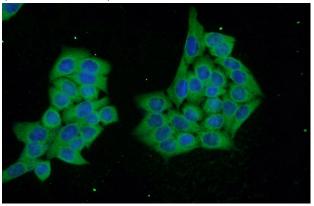


## **DNAJC6/AUXILIN antibody**

Catalog Number: 109951



Immunohistochemistry of paraffin-embedded human brain tissue slide using Catalog No:109951(DNAJC6 Antibody) at dilution of 1:50 (under 40x lens)



Immunofluorescent analysis of HeLa cells using Catalog No:109951(DNAJC6 Antibody) at dilution of 1:50 and Alexa Fluor 488-congugated AffiniPure Goat Anti-Rabbit IgG(H+L)