# **DARC** antibody

Catalog Number: 109865



#### **Product name**

DARC antibody

## **Specificity**

Human, Mouse, Rat; other species not tested.

## **Antibody description**

DARC Rabbit Polyclonal antibody. Positive IHC detected in human kidney tissue. Positive WB detected in K-562 cells, mouse spleen tissue. Observed molecular weight by Western-blot: 33-35 kDa

## **Preparation**

This antibody was obtained by immunization of Peptide (Accession Number: NM\_002036). Purification method: Antigen affinity purified.

### **Formulation**

PBS with 0.02% sodium azide and 50% glycerol pH 7.3.

### Storage

Store at -20°C. DO NOT ALIQUOT

### Clonality

Polyclonal

## Ig Type

Rabbit IgG

## **Applications**


ELISA, WB, IHC

#### **Dilutions**

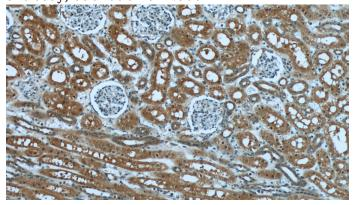
Recommended Dilution:

WB: 1:200-1:1000

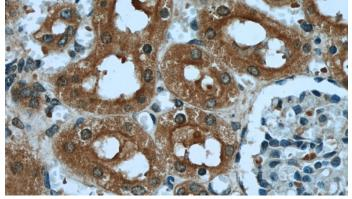
IHC: 1:20-1:200 **Validations** 



K-562 cells were subjected to SDS PAGE followed by western blot with Catalog No:109865(CD234 antibody) at dilution of 1:500



Immunohistochemical of paraffin-embedded human kidney using Catalog No:109865(CD234 antibody) at dilution of 1:50 (under 10x lens)



Immunohistochemical of paraffin-embedded human kidney using Catalog No:109865(CD234 antibody) at dilution of 1:50 (under 40x lens)