# **DAND5** antibody



## **Product name**

DAND5 antibody

## Specificity

Human; other species not tested.

## Antibody description

DAND5 Rabbit Polyclonal antibody. Positive WB detected in human heart tissue. Positive IHC detected in human testis tissue, human heart tissue. Observed molecular weight by Westernblot: 20 kDa

## Preparation

This antibody was obtained by immunization of DAND5 recombinant protein (Accession Number: NM\_152654). Purification method: Antigen affinity purified.

#### Formulation

PBS with 0.02% sodium azide and 50% glycerol pH 7.3.

#### Storage

Store at -20°C. DO NOT ALIQUOT

#### Clonality

Polyclonal

#### Ig Type

Rabbit IgG

## Applications

ELISA, WB, IHC


#### Dilutions

Recommended Dilution:

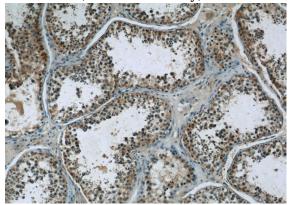
WB: 1:200-1:1000

## IHC: 1:20-1:200

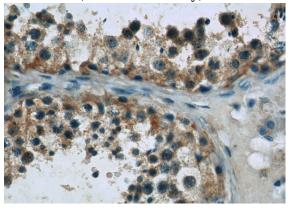
# Validations



human heart tissue were subjected to SDS PAGE followed by western blot with Catalog No:109857(DAND5 antibody) at dilution of 1:400



Immunohistochemistry of paraffin-embedded human testis slide using Catalog No:109857(DAND5 Antibody) at dilution of 1:50



Immunohistochemistry of paraffin-embedded human testis slide using Catalog No:109857(DAND5 Antibody) at dilution of 1:50