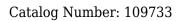
# **CTRP4** antibody





## **Product name**

CTRP4 antibody

# Specificity

Human, Mouse, Rat; other species not tested.

## Antibody description

CTRP4 Rabbit Polyclonal antibody. Positive WB detected in BxPC-3 cells. Positive IHC detected in human brain tissue. Observed molecular weight by Western-blot: 45kd

## Preparation

This antibody was obtained by immunization of CTRP4 recombinant protein (Accession Number: XM\_017017166). Purification method: Antigen affinity purified.

# Formulation

PBS with 0.02% sodium azide and 50% glycerol pH 7.3.

#### Storage

Store at -20°C. DO NOT ALIQUOT

#### Clonality

Polyclonal

#### Ig Type

Rabbit IgG

#### Applications


ELISA, WB, IHC

#### Dilutions

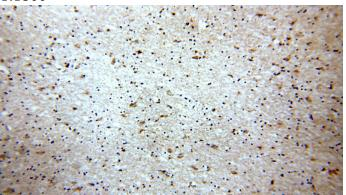
Recommended Dilution:

WB: 1:500-1:5000

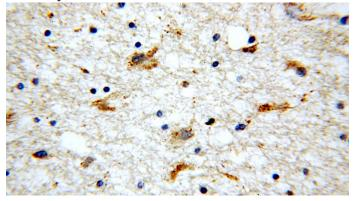
# IHC: 1:20-1:200 Validations



BxPC-3 cells were subjected to SDS PAGE followed by western blot with Catalog No:109733(C1QTNF4 antibody) at dilution of 1:1500



Immunohistochemical of paraffin-embedded human brain using Catalog No:109733(C1QTNF4 antibody) at dilution of 1:100 (under 10x lens)



Immunohistochemical of paraffin-embedded human brain using Catalog No:109733(C1QTNF4 antibody) at dilution of 1:100 (under 40x lens)