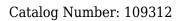
CIB4 antibody





Product name

CIB4 antibody

Specificity

Human, Mouse; other species not tested.

Antibody description

CIB4 Rabbit Polyclonal antibody. Positive WB detected in mouse lung tissue. Positive IHC detected in human kidney tissue. Observed molecular weight by Western-blot: 22 kDa

Preparation

This antibody was obtained by immunization of Peptide (Accession Number: NM_001029881). Purification method: Antigen affinity purified.

Formulation

PBS with 0.02% sodium azide and 50% glycerol pH 7.3.

Storage

Store at -20°C. DO NOT ALIQUOT

Clonality

Polyclonal

Ig Type

Rabbit IgG

Applications


ELISA, WB, IHC

Dilutions

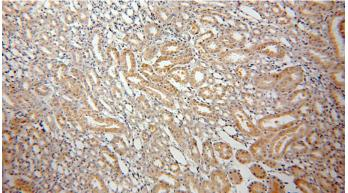
Recommended Dilution:

WB: 1:200-1:2000

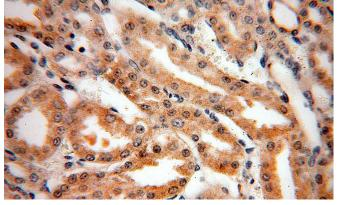
IHC: 1:20-1:200 Validations



mouse lung tissue were subjected to SDS PAGE followed by western blot with Catalog No:109312(CIB4 antibody) at dilution of 1:100



Immunohistochemical of paraffin-embedded human kidney using Catalog No:109312(CIB4 antibody) at dilution of 1:50 (under 10x lens)



Immunohistochemical of paraffin-embedded human kidney using Catalog No:109312(CIB4 antibody) at dilution of 1:50 (under 40x lens)