# CHST12 antibody



#### **Product name**

CHST12 antibody

## Specificity

human, mouse, rat; other species not tested.

### **Antibody description**

CHST12 Rabbit Polyclonal antibody. Positive WB detected in K-562 cells. Positive IHC detected in human colon cancer. Observed molecular weight by Western-blot: 48kd

#### Preparation

This antibody was obtained by immunization of CHST12 recombinant protein (Accession Number: NM\_001243794). Purification method: Antigen affinity purified.

## Formulation

PBS with 0.02% sodium azide and 50% glycerol pH 7.3.

#### Storage

Store at -20°C. DO NOT ALIQUOT

#### Clonality

Polyclonal

## Ig Type

Rabbit IgG

#### Applications

ELISA, WB, IHC


#### Dilutions

Recommended Dilution:

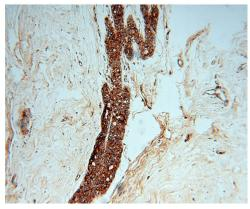
WB: 1:500-1:5000

IHC: 1:20-1:200

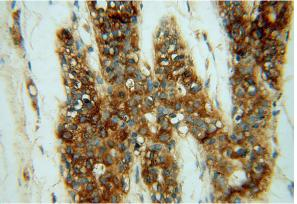
## Validations



K-562 cells were subjected to SDS PAGE followed by western blot with Catalog No:109293(CHST12 antibody) at dilution of 1:1000



Immunohistochemical of paraffin-embedded human colon cancer using Catalog No:109293(CHST12 antibody) at dilution of 1:50 (under 10x lens)



Immunohistochemical of paraffin-embedded human colon cancer using Catalog No:109293(CHST12 antibody) at dilution of 1:50 (under 40x lens)