# **CHD9** antibody

Catalog Number: 109221



#### **Product name**

CHD9 antibody

# **Specificity**

human, mouse, rat; other species not tested.

# **Antibody description**

CHD9 Rabbit Polyclonal antibody. Positive WB detected in human brain tissue. Positive IHC detected in human kidney. Observed molecular weight by Western-blot: 330kd

### **Preparation**

This antibody was obtained by immunization of CHD9 recombinant protein (Accession Number: BC033770). Purification method: Antigen affinity purified.

#### **Formulation**

PBS with 0.02% sodium azide and 50% glycerol pH 7.3.

# **Storage**

Store at -20°C. DO NOT ALIQUOT

#### Clonality

Polyclonal

### Ig Type

Rabbit IgG

### **Applications**


ELISA, WB, IHC

#### **Dilutions**

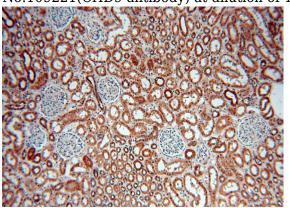
Recommended Dilution:

WB: 1:500-1:5000

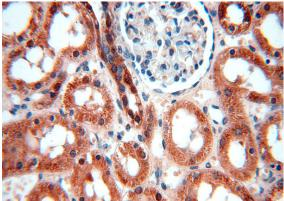
IHC: 1:20-1:200 **Validations** 



human brain tissue were subjected to SDS PAGE followed by western blot with Catalog No:109221(CHD9 antibody) at dilution of 1:300



Immunohistochemical of paraffin-embedded human kidney using Catalog No:109221(CHD9 antibody) at dilution of 1:100 (under 10x lens)



Immunohistochemical of paraffin-embedded human kidney using Catalog No:109221(CHD9 antibody) at dilution of 1:100 (under 40x lens)