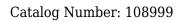
CCL17 antibody





Product name

CCL17 antibody

Specificity

Human; other species not tested.

Antibody description

CCL17 Rabbit Polyclonal antibody. Positive WB detected in Transfected HEK-293 cells. Positive IHC detected in human colon tissue, human colon cancer tissue.

Preparation

This antibody was obtained by immunization of CCL17 recombinant protein (Accession Number: NM_002987). Purification method: Antigen Affinity purified.

Formulation

PBS with 0.02% sodium azide and 50% glycerol pH 7.3.

Storage

Store at -20°C. DO NOT ALIQUOT

Clonality

Polyclonal

Ig Type

Rabbit IgG

Applications

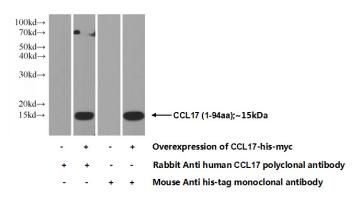
ELISA, IHC, WB

Dilutions

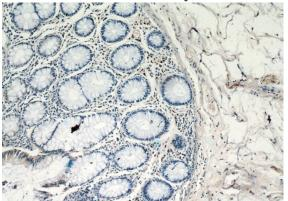
Recommended Dilution:

WB: 1:500-1:5000

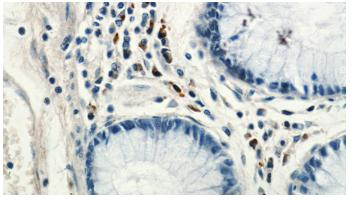
IHC: 1:20-1:200 Validations



Transfected HEK-293 cells were subjected to SDS PAGE followed by western blot with Catalog No:108999(CCL17 Antibody) at dilution of 1:1000



Immunohistochemistry of paraffin-embedded human colon tissue slide using Catalog No:108999(CCL17 Antibody) at dilution of 1:50 (under 10x lens)



Immunohistochemistry of paraffin-embedded human colon tissue slide using Catalog No:108999(CCL17 Antibody) at dilution of 1:50 (under 40x lens)