# **B3GALNT1** antibody

Catalog Number: 108524



#### **Product name**

B3GALNT1 antibody

# **Specificity**

Human, Mouse, Rat; other species not tested.

## **Antibody description**

B3GALNT1 Rabbit Polyclonal antibody. Positive WB detected in mouse placenta tissue, human placenta tissue, mouse brain tissue, mouse colon tissue. Positive IHC detected in human heart. Observed molecular weight by Western-blot: 40-45kd

### **Preparation**

This antibody was obtained by immunization of B3GALNT1 recombinant protein (Accession Number: NM\_001349138). Purification method: Antigen affinity purified.

#### **Formulation**

PBS with 0.02% sodium azide and 50% glycerol pH 7.3.

#### **Storage**

Store at -20°C. DO NOT ALIQUOT

#### Clonality

Polyclonal

## Ig Type

Rabbit IgG

#### **Applications**


ELISA, WB, IHC

### **Dilutions**

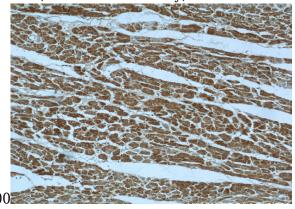
Recommended Dilution:

WB: 1:500-1:5000 IHC: 1:20-1:200


#### **Validations**



mouse placenta tissue were subjected to SDS PAGE followed by western blot with Catalog No:117085(B3GALNT1 antibody) at dilution of



Immunohistochemical of paraffin-embedded human heart using Catalog No:117085(B3GALNT1 antibody) at dilution of 1:50 (under 10x lens)



Immunohistochemical of paraffin-embedded human heart using Catalog No:117085(B3GALNT1 antibody) at dilution of 1:50 (under 40x lens)