# ARAP3 antibody



## **Product name**

ARAP3 antibody

### Immunogen

Human ARAP3 Recombinant protein (His tag)

### **Specificity**

Human; other species not tested.

# Antibody description

ARAP3 Rabbit Polyclonal antibody. Positive WB detected in Transfected HEK-293 cells. Positive IHC detected in human colon tissue, human colon cancer tissue. Observed molecular weight by Western-blot: 45 kDa

# Preparation

This antibody was obtained by immunization of ARAP3 recombinant protein (Accession Number: BC009968). Purification method: Antigen Affinity purified.

# Formulation

PBS with 0.02% sodium azide and 50% glycerol pH 7.3.

#### Storage

Store at -20°C. DO NOT ALIQUOT

# Clonality

Polyclonal

# Ig Type

Rabbit IgG

Applications

ELISA, IHC, WB

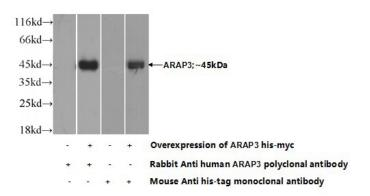
#### Dilutions

## **Recommended Dilution:**

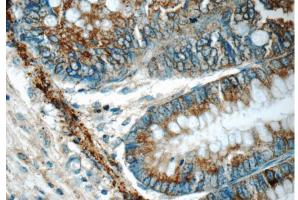
WB: 1:200-1:2000

IHC: 1:20-1:200

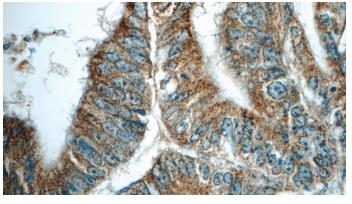
# Validations



Transfected HEK-293 cells were subjected to SDS PAGE followed by western blot with Catalog No:108237(ARAP3 Antibody) at dilution of 1:700



Immunohistochemistry of paraffin-embedded human colon tissue slide using Catalog No:108237(ARAP3 Antibody) at dilution of 1:50 (under 40x lens)



# ARAP3 antibody

Catalog Number: 108237



Immunohistochemistry of paraffin-embedded human colon cancer tissue slide using Catalog No:108237(ARAP3 Antibody) at dilution of 1:50 (under 40x lens)