TMEM70 antibody

NovoPro

Product name

TMEM70 antibody

Specificity

Human, Mouse; other species not tested.

Antibody description

TMEM70 Mouse Monoclonal antibody. Positive IHC detected in human liver tissue, human pancreas tissue. Positive WB detected in A2780 cells. Observed molecular weight by Western-blot: 18 kDa

Preparation

This antibody was obtained by immunization of TMEM70 recombinant protein (Accession Number: NM_017866). Purification method: Protein A purified.

Formulation

PBS with 0.02% sodium azide and 50% glycerol pH 7.3.

Storage

Store at -20°C. DO NOT ALIQUOT

Clonality

Monoclonal

Ig Type

Mouse IgG2b

Applications

ELISA, WB, IHC


Dilutions

Recommended Dilution:


WB: 1:200-1:2000

IHC: 1:20-1:200

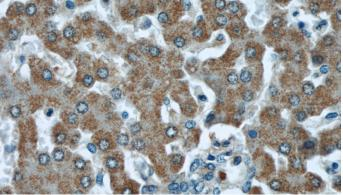
Validations



A2780 cells were subjected to SDS PAGE followed by western blot with Catalog No:107628(TMEM70 antibody) at dilution of 1:500



Immunohistochemical of paraffin-embedded human liver using Catalog No:107628(TMEM70 antibody) at dilution of 1:50 (under 10x lens)



Immunohistochemical of paraffin-embedded human liver using Catalog No:107628(TMEM70 antibody) at dilution of 1:50 (under 40x lens)