## **IL-27 antibody**

Catalog Number: 107395



#### **Product name**

IL-27 antibody

## **Specificity**

Human; other species not tested.

## **Antibody description**

IL-27 Mouse Monoclonal antibody. Positive WB detected in Recombinant protein, Transfected HEK-293 cells. Positive IHC detected in human placenta tissue. Observed molecular weight by Western-blot: 31 kDa

## Preparation

This antibody was obtained by immunization of IL-27 recombinant protein (Accession Number: NM\_145659). Purification method: Protein A purified.

#### **Formulation**

PBS with 0.02% sodium azide and 50% glycerol pH 7.3.

#### **Storage**

Store at -20°C. DO NOT ALIQUOT

## **Clonality**

Monoclonal

#### Ig Type

Mouse IgG2b

#### **Applications**

ELISA, WB, IHC


#### **Dilutions**

Recommended Dilution:

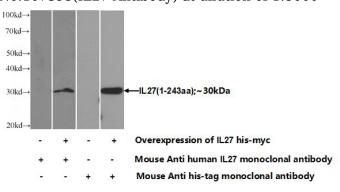
WB: 1:2000-1:20000

IHC: 1:20-1:200

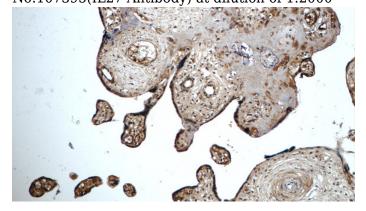
### **Validations**



IL27 fusion protein were subjected to SDS PAGE followed by western blot with Catalog No:107395(IL27 Antibody) at dilution of 1:5000



Transfected HEK-293 cells were subjected to SDS PAGE followed by western blot with Catalog No:107395(IL27 Antibody) at dilution of 1:2000

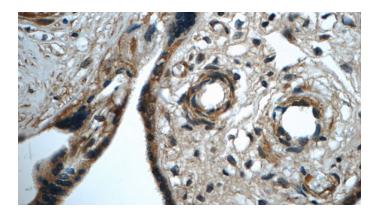


Immunohistochemistry of paraffin-embedded human placenta tissue slide using Catalog No:107395(IL27 Antibody) at dilution of 1:50 (under 10x lens)

# IL-27 antibody

Catalog Number: 107395





Immunohistochemistry of paraffin-embedded human placenta tissue slide using Catalog No:107395(IL27 Antibody) at dilution of 1:50 (under 40x lens)