# **IL22RA2** antibody

Catalog Number: 107393



#### **Product name**

IL22RA2 antibody

## **Specificity**

Human; other species not tested.

# **Antibody description**

IL22RA2 Mouse Monoclonal antibody. Positive IHC detected in human small intestine tissue, human breast cancer tissue, human lung cancer tissue. Positive WB detected in Raji cells. Observed molecular weight by Western-blot: 35 kDa

# **Preparation**

This antibody was obtained by immunization of IL22RA2 recombinant protein (Accession Number: NM\_181309). Purification method: Protein A purified.

# **Formulation**

PBS with 0.02% sodium azide and 50% glycerol pH 7.3.

#### Storage

Store at -20°C. DO NOT ALIQUOT

#### **Clonality**

Monoclonal

### Ig Type

Mouse IgG2a

#### **Applications**

ELISA, WB, IHC


#### **Dilutions**

Recommended Dilution:

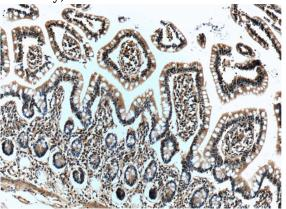
WB: 1:500-1:5000

IHC: 1:20-1:200

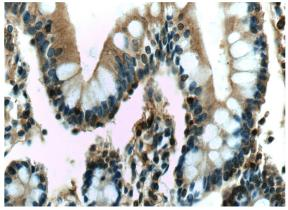
#### **Validations**



Raji cells were subjected to SDS PAGE followed by western blot with Catalog No:107393(IL22RA2 Antibody) at dilution of 1:1000



Immunohistochemistry of paraffin-embedded human small intestine tissue slide using Catalog No:107393(IL22RA2 Antibody) at dilution of 1:50 (under 10x lens)



Immunohistochemistry of paraffin-embedded human small intestine tissue slide using Catalog

# $IL22RA2\ antibody$

Catalog Number: 107393



No:107393(IL22RA2 Antibody) at dilution of 1:50 (under 40x lens)