Annexin V antibody

Catalog Number: 107058



Product name

Annexin V antibody

Specificity

Human; other species not tested.

Antibody description

Annexin V Mouse Monoclonal antibody. Positive WB detected in HEK-293 cells, HeLa cells, K-562 cells. Positive FC detected in HeLa cells. Positive IF detected in HeLa cells. Observed molecular weight by Western-blot: 36 kDa

Preparation

This antibody was obtained by immunization of Annexin V recombinant protein (Accession Number: NM_001154). Purification method: Protein G purified.

Formulation

PBS with 0.02% sodium azide and 50% glycerol pH 7.3.

Storage

Store at -20°C. DO NOT ALIQUOT

Clonality

Monoclonal

Ig Type

Mouse IgG1

Applications

ELISA, WB, IF, FC


Dilutions

Recommended Dilution:

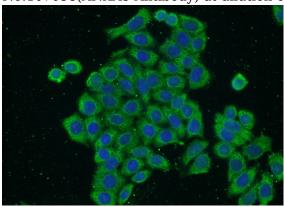
WB: 1:500-1:5000

IF: 1:20-1:200

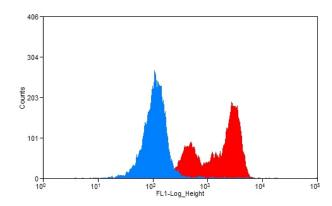
Validations



HEK-293 cells were subjected to SDS PAGE followed by western blot with Catalog No:107058(ANXA5 Antibody) at dilution of 1:1000



Immunofluorescent analysis of HeLa cells using Catalog No:107058(ANXA5 Antibody) at dilution of 1:50 and Alexa Fluor 488-congugated AffiniPure Goat Anti-Mouse IgG(H+L)



1X10^6 HeLa cells were stained with 0.2ug ANXA5 antibody (Catalog No:107058, red) and

Annexin V antibody

Catalog Number: 107058



control antibody (blue). Fixed with 90% MeOH blocked with 3% BSA (30 min). Alexa Fluor 488- $^{\circ}$

congugated AffiniPure Goat Anti-Mouse IgG(H+L) with dilution 1:1500.